Parts List for:



SPX Corporation 5885 11th Street Rockford, IL 61109-3699 USA Tech. Services: (800) 477-8326 Fax: (800) 765-8326 Order Entry: (800) 541-1418 Fax: (800) 288-7031

9628 58930

Internet Address: http://www.powerteam.com

MODEL C MANUAL VALVE ASSEMBLY To Parts List **TOP VIEW** 11 10 2 12 PORT "A" "B" PORT 'B **POSITION POSITION** B' 45° Д 45 CENTER **POSITION**

Sheet No. 1 of 3

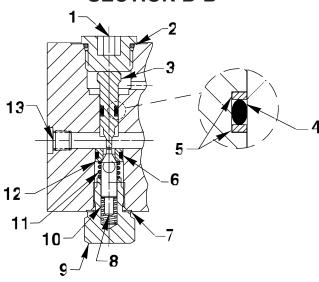
Rev. 3 Date: 30 Jan. 1998

Parts List, Form No. 101810, Back sheet 1 of 3

Item No.	Part No.	No. Req'd	Description	
1	† *211936	1	Decal	
2	10856	4	Screw (1/4-20 UNC X 2-1/2 Lg.)	
3	21639	1	Stud	
4	211911	1	Ball Knob	
5	11127	3	Plug Fitting (3/8 NPTF)	
6	10854	3	Screw (1/4-20 UNC X 1-3/4" Lg.)	
7	421494	1	Manifold Body	
8	252181	1	Bushing	
9	†*118 6 3	2	Backup Washer (1/2 X 3/8 X 1/16)	То
10	†*1 0268	2	O-ring (1/2 X 3/8 X 1/16)	
11	11013	4	Screw (5/16-18 X 1" Lg.; Torque to 300/320 in. lbs.)	Drawir
12	15130	1	Plug Fitting (1/16 NPTF)	

Part numbers marked with an asterisk (*) are contained in Repair Kit No. 300571 for 9628 Part numbers marked with a dagger (†) are contained in Repair Kit No. 300947 for 58930.

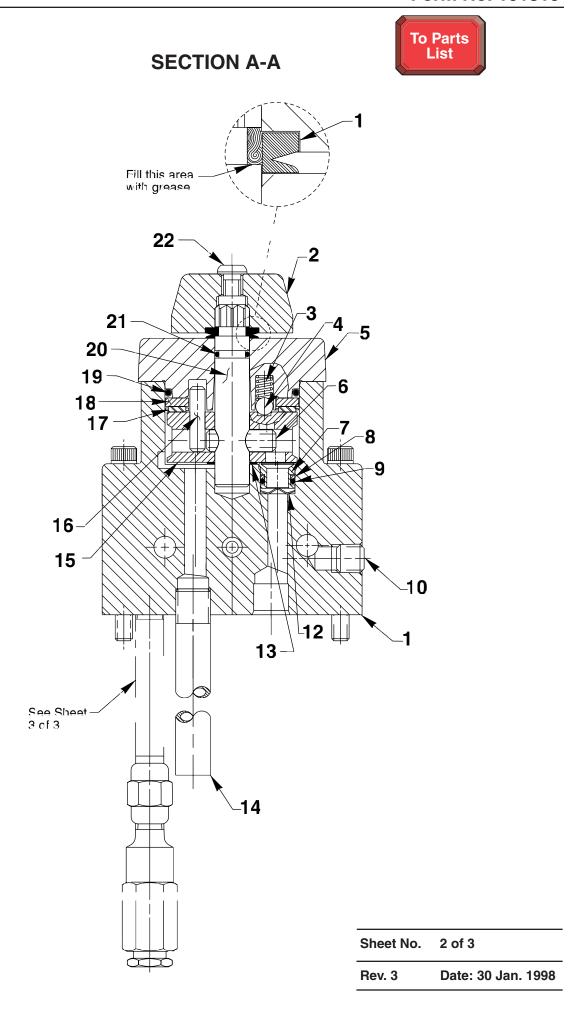
SECTION B-B



14	Dout	NIa		
Item	Part	No.	Description	
No.	No.	Req'd	Description	
1	214014	1	Plug Fitting (3/4-16 UNF; Note Discard rubber o-ring.)	
2	†*215193	1	O-ring (13/16 X 5/8 X 3/32; Nitrile)	
	18999	1	O-ring (13/16 X 5/8 X 3/32; Viton)	
	250157	1	O-ring (13/16 X 5/8 X 3/32; EPR)	
3	214015	1	Piston	
4	†*12099	1	O-ring (9/32 X 5/32 X 1/16; Nitrile)	
	18972	1	O-ring (9/32 X 5/32 X 1/16; Viton)	
	250399	1	O-ring (9/32 X 5/32 X 1/16; EPR)	
5	†*207354	2	Backup Washer (9/32 X 5/32 X .048)	
6	†*14763	1	O-ring (7/16 X 5/16 X 1/16; Nitrile)	
	18974	1	O-ring (7/16 X 5/16 X 1/16; Viton)	
	13472	1	O-ring (7/16 X 5/16 X 1/16; EPR)	
7	†*1 487 4	1	Copper Washer (.700 X 1/2 X 1/32)	
8	250020	1	Poppet	Note: Shaded areas
9	307136	1	Valve Screw (Torque to 250/280 in. lbs.)	reflect last revision(s)
10	11024	1	Spring (1/4 O.D. X 5/8 Lg.)	made to this form.
11	250022	1	Sping (7/16 O.D. X 13/32 Lg.)	
12	250021	1	Replaceable Seat	
13	15130	4	Plug Fitting (1/16 NPTF)	

Part numbers marked with an asterisk (*) are contained in Repair Kit No. 300571 for 9628 Part numbers marked with a dagger (†) are contained in Repair Kit No. 300947 for 58930.

Parts List Form No. 101810



Item No.	Part No.	No. Req'd	Description
			·
1	† *213674	1	V-ring
2	46057	1	End Stem
3	15691	1	Spring (1/4 O.D. X 5/8 Lg.)
4	10375	1	Ball (1/4 Dia.)
5	61343	1	Valve Cap
6	10496		Slotted Spring Pin
7	252460	3	Seal
8	†*118 6 3	3	Backup Washer (1/2 X 3/8 X 1/16)
9	†*1 0268	3	O-ring (1/2 X 3/8 X 1/16; Nitrile)
	11439	3	O-ring (1/2 X 3/8 X 1/16; Viton)
	17716	3	O-ring (1/2 X 3/8 X 1/16; EPR)
10	14972	1	Plug Fitting (1/4 NPTF)
11	65531	1	Valve Body
12	21975	3	Spring Washer
13	214801	1	Spacer Washer
14	200609	1	Drain Tube
15	421472	1	Rotor
16	250056	1	Slotted Spring Pin
17	11228	1	Needle Bearing
18	11227-1	1	Bearing Race
19	†*1 5 892	1	O-ring (1.956 X 1.720 X .118; Nitrile)
	19097	1	O-ring (1.956 X 1.720 X .118; Viton)
	212887	1	O-ring (1.956 X 1.720 X .118; EPR)
20	46048	1	Stem
21	†*13943	1	O-ring (1/2 X 3/8 X 1/16; Disogren)
	11439	1	O-ring (1/2 X 3/8 X 1/16; Viton)
	17716	1	O-ring (1/2 X 3/8 X 1/16; EPR)
22	15911	1	Screw (Torque to 60/80 in. lbs. Note: Apply Loctite No. 222 or equivalent at assembly.)

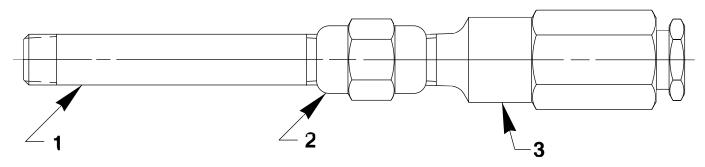
Part numbers marked with an asterisk (*) are contained in Repair Kit No. 300571 for 9628 Part numbers marked with a dagger (†) are contained in Repair Kit No. 300947 for 58930.



Note: Shaded areas reflect last revision(s) made to this form.

Parts List Form No. 101810

"B" PORT PRESSURE CONTROL SYSTEM



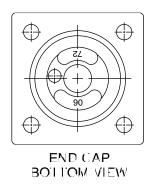
Set at 5800/6400 P.S.I.

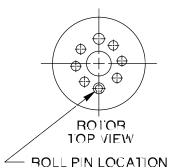
Item No.	Part No.	No. Req'd	Description
1	12891-1	1	Straight Fitting
2	18841	1	Straight Fitting
3	21278-57	1	Relief Valve Assembly (Set at 5800/6400 PSI)

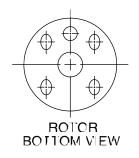
Sheet No.	3 of 3
Rev. 3	Date: 30 Jan. 1998

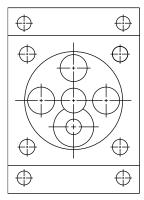
^{*} Note: These three parts assembled together and shipped loose.

INTERNAL ASSEMBLY ORIENTATION OF PARTS





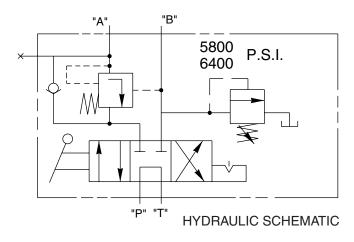




VALVE BODY 1'OP VIEW

POSITION OPENING AS SHOWN

SPECIFICATIONS



VALVE, PUMP MOUNTED MANUAL DETENTED 3-POSITION, 4-WAY TANDEM CENTER WITH "B" PORT PRESSURE CONTROL AND RELEASE SYSTEM. (2.15 TO 1 RATIO REF.)

RATED PRESSURE: 10,000 P.S.I. CASE PRESSURE; 500 P.S.I. RATED FLOW: 5 G.P.M. (REF.)

REPORT ERRORS TO ENGINEERING DEPARTMENT. FUNCTION:

CENTER POSITION:

"A" AND "B" PORTS BLOCKED, PRESSURE PORT TO TANK.

"A" POSITION:

PRESSURE TO "A" PORT, "B" PORT TO TANK.

"B" POSITION:

PRESSURE TO "B" PORT (CONTROLLED TO 6400 P.S.I. MAX.) "A" PORT TO HOLD UNTIL PRESSURE RATIO IS OBTAINED AND THEN RELEASES TO TANK. "A" PORT WILL REMAIN OPEN AS LONG AS "B"

PORT MAINTAINS PRESSURE RATIO.

NOTE: "A" PORT IS BLOCKED WITH "B" AND "P"
PORTS OPEN TO TANK DURING

TRANSITION BETWEEN VALVE POSITIONS. PRESSURE RATIO IS THE PRESSURE

DIFFERENTIAL IN THE "A" AND "B" PORTS.